# PM SHRI KENDRIYA VIDYALAYA NO.3, MACHHE, BELAGAVI WINTER BREAK HOLIDAY HOME WORK

### **ACADEMIC SESSION 2024-2025**

# **CLASS I**

# **ENGLISH**

- 1) **Reading & speaking** Read the worksheets given on whatsapp group.
- 2) Writing Write the names of 5 healthy foods and 5 junk foods. Paste or draw their pictures. (Do this in your notebook)
- 3) Listening and Speaking- Watch the YouTube links shared on phonics and practice the sounds.
- **4) Activity-** Make a collage of any one season you like by pasting pictures of food, clothes, and activities related to it. (Do this on A4 sheet)

# हिंदी

- 1.बारहखड़ी लिखो।
- 2."होली "कविता याद करो।
- 3.व्हाट्सअप पर रोजाना एक वर्कशीट भेजी जाएगी उसे लिखकर पढ़ने का अभ्यास करें।

# **MATHS**

- 1) Practise the following in your rough notebook -
- a) 1 to 100 (forward counting)
- b) 100 to 1 (backward counting)
- c) 1, 3, 5, 7, ..., 99 (skip counting)
- d) 2, 4, 6, 8, ..., 100 (skip counting)
- 2) Learn and write multiplication tables from 2 to 5.

3) Make a place value anchor chart for ANY two-digit number on A3 size sheet. An example is given below -



E.V.S.

### Topic: Seasons, Air, and Water

Dear Students,

Here is your fun and creative holiday homework. Please do all the work on A4 sheets.

### 1. Model Making:

Make a small model of the water cycle using cotton for clouds and blue paper for water. Attach a photo of your model on an A4 sheet.

### 2. Pasting and Sticking:

Find and paste pictures of different seasons (summer, winter, monsoon) on an A4 sheet. Write one line about each season below the pictures.

### 3. Drawing:

Draw and color:

- a) A sunny day and a rainy day on separate A4 sheets.
- b) Ways to save water on an A4 sheet.

### 4. Craft Activity:

Make a simple pinwheel using colorful paper. Attach it to an A4 sheet or take a photo and paste it on a sheet. Complete your work neatly and enjoy your holidays!

# **CLASS-II**

SUBJECT	HOMEWORK	
ENGLISH	<ol> <li>Make a colorful poster on water conservation. Also write 5 lines on why we should save water. (write it on the backside of the same poster).</li> <li>Read the chapter 'HARMONY' from your textbook. (page number 84)</li> <li>Practice the pronunciation of the following words at home         <ol> <li>KINDNESS</li> <li>NAUGHTY</li> <li>MIGHTY</li> <li>WARMTH</li> <li>SPREAD</li> </ol> </li> </ol>	
HINDI	१)वर्णमाला (पाँच बार) लिखकर क, ब, और म से बनने वाले १०-१० शब्द लिखो । २) रोजाना पाठ्यपुस्तक के दो पेज और बारहखड़ी जरूर पढ़ें । 'किसान, 'बरसात और मेंढक' और ''शेर और चूहे की दोस्ती" के पाठों का class work की पुनरावृत्ति करो। ३)आगामी चक्र परीक्षण के लिए अध्यायों के प्रश्न उत्तर को याद करें।	
MATHS	<ul><li>1.Learn number names up to 150.</li><li>2.Practice the tables 6,7,8,9.</li><li>3.Do your own two digit borrowing subtractions (10), two digit carrying sums of addition (10) on the ruled sheet.</li></ul>	

	4. Prepare a cardboard clock along with hour hand & Minute hand. Both hands should be moving.		
EVS	People Who Help Us & Our festivals		
	Answer the following questions.		
	Q1. Who helps to put out fires? Ans.		
	Q2. Who treats us when we are sick? Ans.		
	Q3. Who looks after our garden? Ans.		
	Q4. Who stitches clothes for us? Ans.		
	Q5. Who grows crops for us? Ans.		
	Match the followings:		
	1. Independence Day 2nd October		
	2. Christmas 25th December		
	3. Republic day 15th August		
	4. Gandhi Jayanti Gurupurab		
	5. Guru Nanak's birthday 26th January		
	Choose the correct option to fill the blanks:		
	1 is a festival of light.		
	2 is a national festival.		
	3. Langar held in Gurudwara's on		
	4. On Santa brings gift for children.		
	5 is a festival of colours.		

# **CLASS III**

### **ENGLISH**

- 1- Write at least 10 sentences on the following topic
- (A) Good habits
- (B) Good manners
- 2- Make a picture dictionary 20 words
- 3- Write 40 singular and plural words
- 4- Write 40 opposite words
- 5- Write 40 synonyms words

Note:- do all in the A4 sheet

# हिंदी

- 1.संज्ञा (नाम वाले शब्दों ) के 10 उदाहरण लिखिए।
- 2."सम्मान" में "म्मा" आया है , ऐसे व्यंजनों को द्वित्व व्यंजन कहते हैं। द्वित्व व्यंजन वाले 10 शब्द लिखें।
- 3." मेरा विद्यालय " पर 10 वाक्य लिखें।
- 4.रोजाना एक पाठ पढ़ें और उसमें से 5 कठिन शब्दों को लिखें।


# **MATHS**

- 1. Practice questions in your notebook (chapter Fair share to Filling and lifting.
- 2. Learn the table form 2 to 15.
- 3.Do the following activities on A4 size white sheets.
- Activity 1. Make a 5,10,20,50,100,500 rupees notes from cardboard.
- Activity 2. Make a fraction for a quarter, half, three quarters, and a complete whole.
- Activity 3.Make any 2 beautiful patterns that you see around you and draw them.
- Activity 4. Measure things around you and write it in centimetre and metre.

# **EVS**

What are things made of? Complete the sentences with the words from the box					
Objects	Materials				
backpack books pencils window markers	fabric plastic wood glass paper				
Example: These Cups	are made of plastic				
These	are made of				
This	is made of				
This	is made of				
These	are made of				
These	are made of				

LOOK AT THE DRAWINGS AND MARK WHICH ONE CORRESPOND TO NATURAL THINGS AND WHICH ONES TO ARTIFICIAL THINGS.



# **CLASS IV**

SUBJECT	HOMEWORK		
ENGLISH	1. Write 5 lines on "MY Favourite Book"  2. Write 5 lines about your native place (village) (hint – journey, distance, transport etc)  3. You went on School Excursion to ZOO PARK on 19.12.2024, write your experiences in the form of a paragraph. also draw a picture of the ANIMALS that you saw there.  4.Do half page handwriting in rough note book daily.		
HINDI	<ol> <li>अध्याय में आये पर्यावाची और विलोम शब्द लिखो (10-10)</li> <li>संज्ञा की परिभाषा व उसके प्रकार लिखो </li> <li>अगर आपको सुनीता की तरह पहिया कुर्सी पर चलना पड़े तो आप अपने दिन की शुरुआत कैसे करेंगे  दस वाक्य लिखो </li> <li>एक पोस्टर बनाए जिसमे दिव्यांग लोगों के लिए स्कूल, बस, कार्ययालों में सुविधाओं को दिखाया जाए </li> </ol>		
MATHS	<ol> <li>Solve questions given on textbook page number 125 (a), 126 (b) (c) and 127 (practice time) in your notebook.</li> <li>Do the following activities on A4 size white sheets         <ol> <li>ACTIVITY 1: Make equivalent fraction for the following:</li> <li>41/51</li> <li>3/5</li> </ol> </li> </ol>		

	C. 10/13
	b. ACTIVITY 2: Make any 2
	beautiful patterns that you see
	around you and draw them.
	c. ACTIVITY 3: Using cutout of
	different shapes, make 3
	different arrangements for the
	following numbers
	A. 24
	B. 16
EVS	1. Write names of States and their Capital.
EVS	Write names of States and their Capital.     Also locate these on a Political Map of India
EVS	_
EVS	Also locate these on a Political Map of India (Use approx. A-4 size map)
EVS	Also locate these on a Political Map of India (Use approx. A-4 size map)  2. Paste different kind of cloth materials like
EVS	Also locate these on a Political Map of India (Use approx. A-4 size map)
EVS	Also locate these on a Political Map of India (Use approx. A-4 size map)  2. Paste different kind of cloth materials like
EVS	Also locate these on a Political Map of India (Use approx. A-4 size map)  2. Paste different kind of cloth materials like cotton, silk, nylon etc. and name them.
EVS	Also locate these on a Political Map of India (Use approx. A-4 size map)  2. Paste different kind of cloth materials like cotton, silk, nylon etc. and name them.  3. Collect some pictures of festivals (baishakhi,
EVS	Also locate these on a Political Map of India (Use approx. A-4 size map)  2. Paste different kind of cloth materials like cotton, silk, nylon etc. and name them.  3. Collect some pictures of festivals (baishakhi, onam, diwali, holi, EID etc.) and pate them on


# **CLASS V**


# **ENGLISH**

1) **Read**: Do a **read aloud** and **silent reading** of the chapters **(from 'Class Discussion' to 'The Little Bully')** covered in the class till now for Term 2.

**Note**: These chapters are from the syllabus of English Periodic Test - II to be conducted in the month of January.

2) **Write**: Write a letter to your friend about your winter break. Fold the letter and put it in an envelope. You may take help of the examples given below -





3) **Grammar**: Do a worksheet on the topic of -ly words (adverbs) and articles in your rough notebook. Answers will be discussed when the school re-opens. The worksheet will be shared on the class WhatsApp group.

# **HINDI**

- 1- बिशन की दिलेरी कहानी के आधार पर एक नई कहानी बनाओ और लिखो
- 2-40 विलोम शब्द लिखों।
- 3-40 शब्दार्थ लिखों।
- 4-20 शब्दों की पिक्चर डिक्शनरी ।बनाओं ।
- 5- 20 पर्यायवाची शब्द लिखों।
- 6- एक पेज रिपोर्ट लिखो बेलगावी zoo पर

नोट:- सभी कार्य ए-4 शीट में करना है

# **MATHS**

- 1. Look at the given map of India and answer the questions given below.
- Harshni is travelling from Punjab to Maharashtra. Name the states which fall in between her route.

#### Ans-

 Ananya is travelling from Gujarat to West Bengal. Name the states which fall in between her route.

Ans-

• Name 4 Eastern states of India.

Ans-

• Name those states which has the sea on one side.

### Ans-

1. Make the Floor Map of your dream house.

1. Tell the price to be paid for the following stationary items-

STATIONARY ITEM	PRICE
Geometry box	50.36
Maths textbook	45.28
Notebook	25.10
Water Colours	35.23
Scrap book	40.65

•	Cost of 5 Notebooks and 2 Geometry	box-	
_	Cost of 5 1 totebooks and 2 Geometry	, 0021	

- Cost of 8 Maths textbooks and 5 Scrap book-
- Cost of 40 Geometry box-
- 1. Activity 1- Take a 15 cm long thread. Make a triangle, a square, a rectangle, and a circle by joining its ends on graph paper. Find the area and perimeter of these shapes. Determine which shape has the largest area and which has the smallest.
- 2. Activity 2- Collect data from your class about their favourite healthy food. Represent the data in a bar graph.

Note- 1- Do this homework on A4 sheets.

2- Use Graph paper for que 4 & 5.

# **EVS**

### October

1. Observe and explore different types of shelters found in India, such as mountain, water, wood, stone, and mobile shelters.

Task: On A4 sheets, draw or paste pictures of these shelters and label them with their names and locations.

### November

2. Identify and classify various natural disasters that occur in India.

Task: Collect newspaper clippings related to natural disasters and categorize them (e.g., earthquakes, floods, cyclones). Attach these clippings to an A4 sheet and write a short description for each.

### December

3. Analyze and explore the concept of teamwork through games.

Task: List five team games along with the number of players in each team. Draw or paste pictures of these games and highlight the importance of teamwork in sports.

### January

4. Examine the significance of fuel conservation and create awareness.

Task: Design a poster on fuel conservation with drawings, and write a catchy slogan to encourage people to save fuel.

### February

5. Develop an understanding of geography by tracing a travel route from Mumbai to Kashmir.

Task: Observe the map of India and identify the states you would pass through while traveling from Mumbai to Kashmir. List these states and create a colorful route map on an A4 sheet.

WINTER BREAK HOLIDAY HOMEWORK FOR CLASS 6 TO 9 AND 11.

### **FOLLOW THE LINK**

https://drive.google.com/drive/folders/1krgcpBTKzxRGxQ2pkqQtKemryB8MAG4C?usp=drive link