वेञ्नीय विद्यालय गेल विजयपुर

KENDRIYA VIDYALAYA GAIL VIJAIPUR BHOPAL REGION (2025-26)











SUMMER VACATION HOLIDAY HOMEWORK ग्रीष्मकालीन अवकाश गृहकार्य (कक्षा 1)

हिन्दी

- 1. पांच बार हिंदी वर्णमाला अ से ज तक लिखें ।
- 2. गर्मी के मौसम में खाए जाने वाले पांच फलों के नाम लिखिए व उनके चित्र भी बनाएं या चिपकाए ।
- 3. हिंदी में अपना परिचय (My self) लिखें । (5 बार)
- 4. कोई भी अपनी पसंद की चार कविताएं याद करें।
- 5. क्ले (मिट्टी) से कोई पांच अपनी पसंद के खिलौने बनाये ।

ENGLISH

- 1. A to z alphabet read and write daily
- 2. Write a to z phonics sound.
- 3. Write and draw 5 fruits name.

- 1. Write and learn counting 1 to 50 (5 times)
- 2. Make a flash card of number names from 1 to 20.
- 3. Write and learn table 2 to 4.
- 4. Write and draw the shapes name.



SUMMER VACATION HOLIDAY HOMEWORK ग्रीष्मकालीन अवकाश गृहकार्य (कक्षा 2)

हिन्दी

- 1. कक्षा कॉपी में कराया गया काम याद करें ।
- 2. हर दिन एक पेज स्लेख रफ़ कॉपी में लिखे।
- 3. गर्मी में खाए जाने वाले चार फल और चार सब्जिओं के चित्र बनाकर रंग भरो उनके नाम लिखो ।
- 4. नैतिक मूल्यो जैसे- पंचतंत्र या जटाका टेल्स पर आधारित एक कहानी पढ़ें 10 पंक्तियाँ लिखकर बताएं कि आपको कहानी क्यों पसंद आई ।
- 5. वर्षा ऋतु का चित्र बनाकर रंग भरो और वर्षा ऋतु पर पाँच वाक्य लिखो ।

ENGLISH

- 1. Do 1-page cursive writing daily.
- 2. Read 1 page of English daily.
- 3. Make a face mask of a butterfly, kangaroo and a self-face.
- 4. Write 3 lines about your favorite cartoon character and make it's drawing also.
- 5. Name 5 games with pictures that you played during holidays
- 6. Draw your bicycle picture.

MATHS

- 1. Write numbers and their number names from 100-140.
- 2. Learn table of 2 and 5 and Write in your Notebook.
- 3. Paste 5 two and 5 three dimensional objects.
- 4. 5 sums of addition (3-digit number).

ART EDUCATION

- 1- You have to submit five different types of organic crafts.
- 2- Design a project that shows the concept of best -out-of-waste, where you have to create something useful and innovative from discarded material.

3

SUMMER VACATION HOLIDAY HOMEWORK

ग्रीष्मकालीन अवकाश गृहकार्य (कक्षा 3)

हिन्दी

- 1. बारहखड़ी लिखो, क से ह तक दो बार ।
- 2. 25 पेज स्लेख लिखो शुद्ध और सुन्दर ।
- 3. बिना मात्रा वाले तीन अक्षर के 25 शब्द लिखो जैसे नमक और शहद ।
- 4. आ और ई की मात्रा वाले 20-20 शब्द लिखो ।
- 5. पेड़ का चित्र बनाकर उसके भागों के नाम लिखो ।
- 6. अपनी पसन्द के जानवर का चित्र बनाओं और उसमे रंग भरें ।

ENGLISH

- 1. Write 15 pages of cursive handwriting.
- 2. Read your favourite story, learn and writer the meanings of 15 new words from it.
- 3. Write a paragraph on "How I spent my summer vacation"
- 4. Make flashcards of different geometry shapes.
- 5. Read the chapter-Badal and Moti from your textbook.


Note. All the work should be done on A4- size sheet only.

- 1. Write and Learn counting from 1 to 1000.
- 2. Write and Learn Tables from 2 to 15.
- 3. Prepare a colourful chart of 2 D shapes Circle, Triangle, Square, Rectangle etc.
- 4. Prepare 3 D shapes with Hard Board Sphere, Cube, Cuboid, Cone etc.
- 5. Practice for Addition, Subtraction, Multiplication and Division.
- 6. All this work must be done in A4 Size Sheet.

EVS

1. Look at the pictures below and write down Bela's relationship with all the members of

her family.



2. Pick a suitable word from the list, match it with a picture, and write the word below the

picture. One has been done for you.



- 3. Describe briefly any trip that you have taken with your friends, neighbours or family.
- 4. Write down the names of relatives who visit your family. How are they related to you?

Name of the relative	How are you related?	What do you call them?

- 5. Draw some of the happy moments you enjoy together with your family.
- 6. Study the sketch and answer.
 - I. Find and circle Rohit and Sneha's house on the map.
 - II. Find and circle Nita and Radha's house on the map.
 - III. Whose house is closer to the parade ground?

IV. If you have to go from the police station to the parade ground, which places would

you pass through?



7.	Sketch the route from home to school that you fol	low everyday.

COMPUTER

- 1. Draw or Paste Computer parts with their names in computer copy.
- 2. Learn the topics which we have studied in classroom of computer.

ART EDUCATION

- 1. You have to submit five different types of organic crafts.
- 2. Design a project that shows the concept of best -out-of-waste, where you have to create something useful and innovative from discarded material.

MUSIC

- 1. Draw or Paste some pictures of instruments with their names in music copy.
- 2. Pasting of photos of some musical artists.
- 3. Best out of waste (make instruments like guitar, tabla, dhol etc.
- 4. Note down 2 community songs in your music copy (please specify the community songs).
- 5. Paste some pictures of regional folk dances with the name of their states.

SUMMER VACATION HOLIDAY HOMEWORK

ग्रीष्मकालीन अवकाश गृहकार्य (कक्षा 4)

हिन्दी

- 1. हिंदी सुलेख 10 पेज लिखे व कठिन शब्दों को रेखांकित करें ।
- 2. संजा के तीनों भेदों के पांच पांच उदाहरण लिखें ।
- 3. विलोम शब्द, लिंग, वचन व पर्यायवाची 10 10 शब्द लिखें ।
- 4. अपने प्रिय खेल और प्रिय प्रत्तक के बारे में लिखे व उसकी फोटो भी बनाएं।
- 5. प्रतिदिन अखबार, मैगजीन, कहानी बुक आदि का एक पेज पढ़े।
- 6. अखबार या रद्दी पेपर से फूलों के गुलदस्ते बनाए । सभी कार्य A4 साइज पेपर पर ही करें ।

ENGLISH

- 1. Write 15 pages of cursive handwriting.
- 2. Read the newspaper every day and learn & write the meaning of 15 new words.
- 3. Learn and write one moral story and any two poems from your favourite book.
- 4. Make 10 flashcards on each topic given below.
 - (i) Naming words
- (ii) Opposite words
- (iii) Animals and their babies
- 5. Write your views on the topic "different types of pollution".

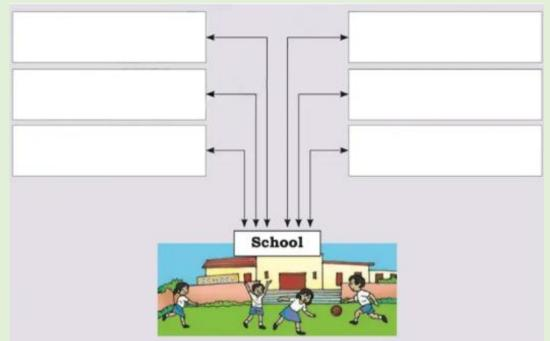
Note. All the work should be done on A4- size sheet only.

- 1. Draw two colourful Wall and Floor patterns.
- 2. Find the height of your family members with measuring tape and write their heights. Find the difference between tallest and shortest person's height in your family
- 3. Learn multiplication tables from 1 to 20 for dodging tables
- 4. Make some patterns of numbers by using leaves and sticks

EVS

1. Write the different role people play in your school-teachers, students, caretakers, bus





2. Discuss with the elders in your neighbourhood and find out how they communicated with each other when they were of your age. Compare their answers to how you and your friends communicate today, and fill in the table below:

Category	Communication in earlier times	Communication in present time
Types of communication	Letter, Telegram	Internet, social media, text message
Speed of communication		
Frequency of communication		
Language of communication		
Challenges faced		

3. Look at the table below. List different kinds of work required for developing and maintaining the park. Also, mention the material, tools and skills required. An

example is given here.


People at work	Occupation	What they do	Material/Tool
	Mason	Mending walls using bricks and cement.	Trowel
		18,70	
	900		
	0		

4. Explore your locality; observe the people and places around you. Write your observations about how the people and places you see are connected to each other in

the table given below.

Place/People	Connections between people and places			
Shopkeeper	 Sells goods like food items, clothes and products for daily needs. Sells local products. 			
Road	 Connects people living in different areas. Allows easy movement of goods and services. 			
Health Centre	Provides treatment for illness.			
Police	Provides safety.			
School	•			

5. Can you list out the people involved and vehicles used in each of these services in the boxes given below? An example has been given.



COMPUTER

- 1. Draw or Paste Types of Computer with their names in computer copy.
- 2. Draw or Paste Types of Memory Computer with their names in computer copy.
- 3. Learn the topics which we have studied in classroom of computer.

ART EDUCATION

- 1. Design and create a decorative showpiece using dry stems as the main element, and you have two options to incorporate one aeration item or material to complement and enhance the overall display."
- 2. Design a project that shows the concept of best-out-of-waste, where you have to create something useful and innovative from discarded materials."
- 3. Make a painting utilizing only primary colors, red, blue, and yellow, as your color palette."

MUSIC

- 1. Draw or Paste some pictures of instruments with their names in music copy.
- 2. Pasting of photos of some musical artists.
- 3. Best out of waste (make instruments like guitar, tabla, dhol etc.
- 4. Note down 2 community songs in your music copy (please specify the community songs).
- 5. Paste some pictures of regional folk dances with the name of their states.

5

SUMMER VACATION HOLIDAY HOMEWORK

ग्रीष्मकालीन अवकाश गृहकार्य (कक्षा 5)

हिन्दी

- 1. 30 पेज सुलेख लिखो ।
- 2. तिब्बत के बारे में पांच पंक्तियां लिखो।
- 3. ग्रीष्म अवकाश में आप अपना समय घर में कैसे व्यतीत करते हैं 10-15 पंक्तियों में लिखो ।
- 4. अपने प्रिय त्योहार के बारे में 10 पंक्तियां लिखो व चित्र बनाओ।
- 5. 10 पर्यायवाची शब्द लिखो 10 मुहावरे और उनके अर्थ लिखो 20 विलोम शब्द लिखो ।
- 6. पार्ट 1 और पार्ट 2 में से 20 कठिन शब्द लिखो ।
- 7. प्रतिदिन हिंदी की पुस्तक पढ़िए
- 8. कोई भी दो नैतिक कहानी पढ़ो वह उन्हें अपने शब्दों में लिखो।

ENGLISH

- 1. Write 20 pages of Cursive Handwriting.
- 2. Write a letter to your friend regarding How you are going to use this summer holiday to learn new skills.
- 3. Read any one short story book and write its review with drawing of the cover page
- 4. Read newspaper or book daily and write the meaning of 25 new words from it.
- 5. Write an essay on water scarcity.

Note. All the work should be done on A4- size sheet only.

- 1. Draw National and International place value chart on A4 sheets
- 2. Frame 5 word problems on each mathematical operation +,-,x,÷
- 3. Learn and write tables from 2 to 20
- 4. Make a working model of clock
- 5. Write your Name with the help of sticks on an A4 SHEET and count the total number of angles in your name.

EVS

1. Complete the table.

Sr. No.	Material that allows light to pass through (Transparent)	Materials that did not allow light to pass through (Opaque)	Materials that allows only some some amount of light to pass through (Translucent)
1			
2			
3			
4			
5			

2. Ask children to keep a record for a week of the food that they had for breakfast, lunch and dinner, and fill the table.

DAY	Breakfast	Lunch	Dinner	How do you feel?
1				
2				
3				
4				
5				
6				
7				

3. Ask children to fill the following table and answer the questions given below:

Time of the Day	Food Item Eaten	Food Group It Belongs to (Energy rich food, body building food, protective food)
Breakfast		
Lunch		
Evening		
Dinner		

Answer the following questions:

- I. Is there any food group that is most common in your diet? If yes, which food group is it?
- II. Did you have a 'balanced diet?
- III. If you have to add any food item to make it balanced, which food item will you add and why?

4.	. Fill a bucket with water. Before dropping the things listed in the table below, make your
	guess. You may try with other objects too. Then, observe what happens when it is
	actually dropped in water. You can write T for objects that float and 'S' for objects that
	sink.


Things to be put in	Float (F) or sink (S) in Water?			
water	What is your	Why do you think	What is your	What could be the
water	guess?	so?	observation?	reason?
Iron nail or pin				
Empty bowl				
(katori)	i)			
(a) Empty bottle				
with its lid				
closed				
(b) Bottle half-				
filled with water				
(c) Bottle full				
of water				

Sr. No.	Name of the object	Appearance (Soft/Hard)	Name of the material (Wood/Metal/Glass/Plastic)	Any other Observation
1	Chai	Hard	Wood	
2				
3				
4				


5. Any two games.

Name of your Game
Number of Players
Materials Required
How to Play
Rules of the Game
Created by

6. Draw a picture of the sky during day time and at night in the spaces given below:



7. Draw lines to match the shadows with the correct picture on the right.



COMPUTER

- 1. Draw or Paste Home page of MS Powerpoint with their names in computer copy.
- 2. Write down any 10 Full forms of Computer with their names in computer copy.
- 3. Learn the topics which we have studied in classroom of computer.

ART EDUCATION

- 1. Design and create a decorative showpiece using dry stems as the main element, and you have two options to incorporate one aeration item or material to complement and enhance the overall display."
- 2. Design a project that shows the concept of best-out-of-waste, where you have to create something useful and innovative from discarded materials."
- 3. Make a painting utilizing only primary colors, red, blue, and yellow, as your color palette."

MUSIC

- 1. Draw or Paste some pictures of instruments with their names in music copy.
- 2. Pasting of photos of some musical artists.
- 3. Best out of waste (make instruments like guitar, tabla, dhol etc.
- 4. Note down 2 community songs in your music copy (please specify the community songs).
- 5. Paste some pictures of regional folk dances with the name of their states.