



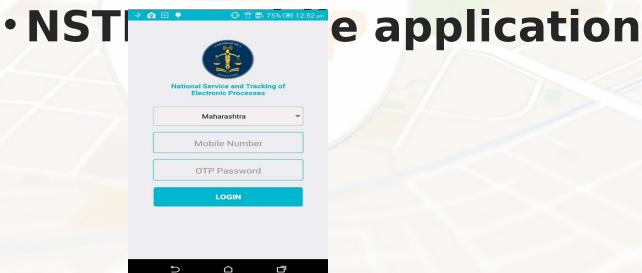
National Service and Tracking of Electronic Processes



NSTEP

NSTEP is collaboration between

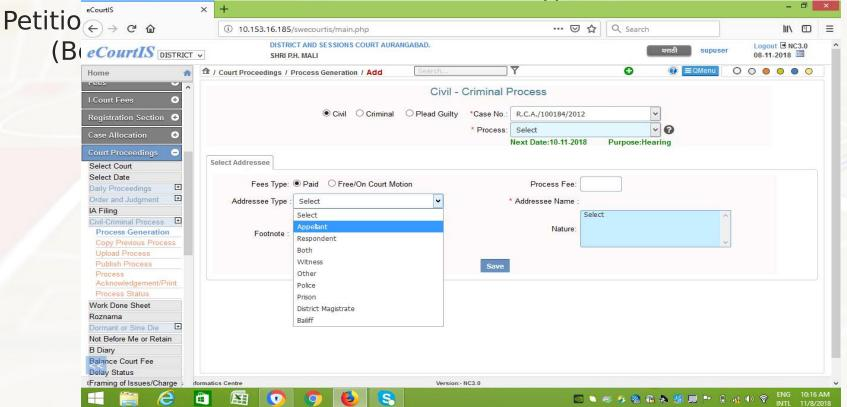
- Case Information System(CIS)
- NSTEP web application and



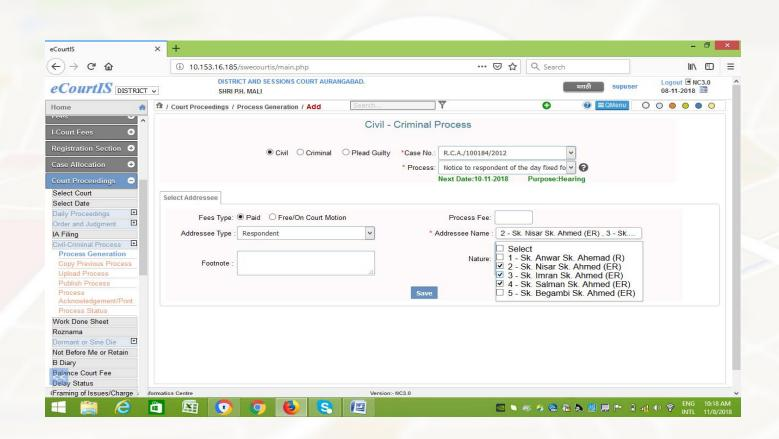
Process Generation Functionality In Case Information System CIS (3.0)

- --When the next date is given or proceedings of the case is done, the case becomes
- available for generating the Process.
- --Every Process is unique in Nature. The Nature of Process controls Addressee type.

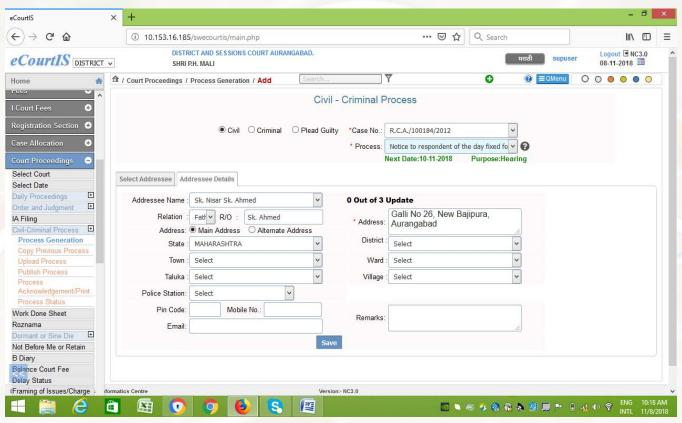
--Process can be addressed to 7 different types of Addressee.



- -- Process can be addressed to multiple parties.
- --Select the parties to whom the process is to be addressed.

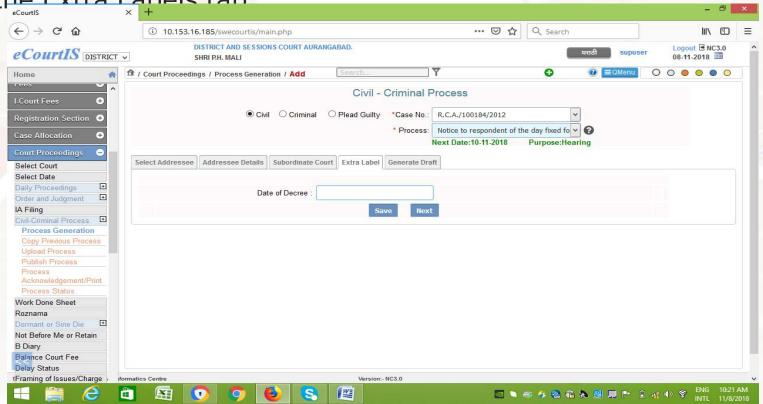


- --Information regarding selected Addressee will be shown one after another.
- --Address as available in the CIS will be shown. Facility to correct the address is also provided in this screen.

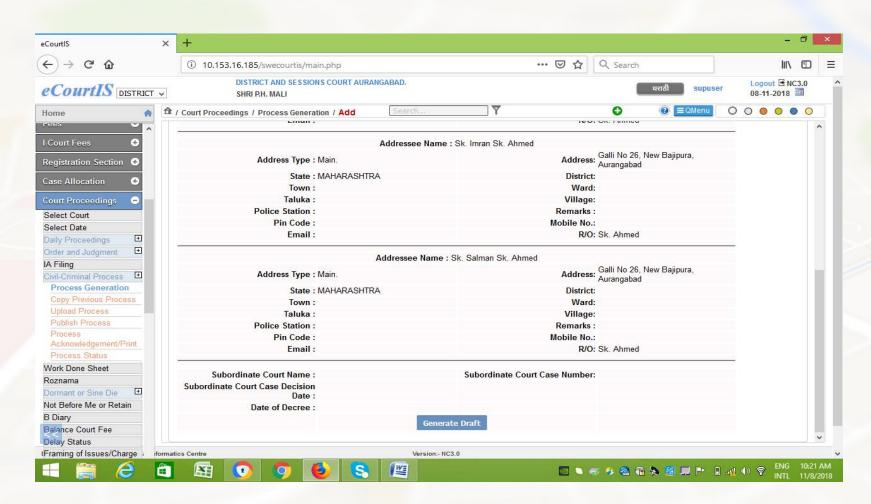


- --Depending on the nature of the notice, dynamically the tabs like, sub-ordinate court, Extra Labels etc will be opened.
- --Information like Sub-ordinate court case number will be directly pulled from Lower Court information and may be corrected.

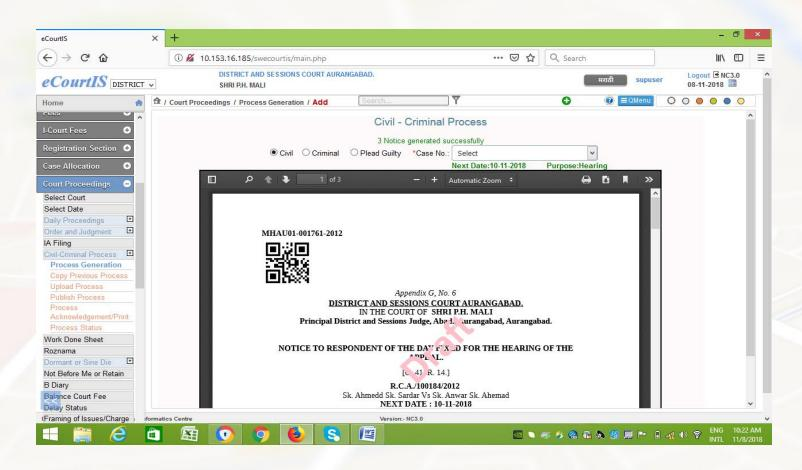
-- Certain process may demand some extra information to be entered for generating the process. Such information may be entered in the Extra Labels tab



--All the information captured during Process Generation is finally viewed before generating draft.

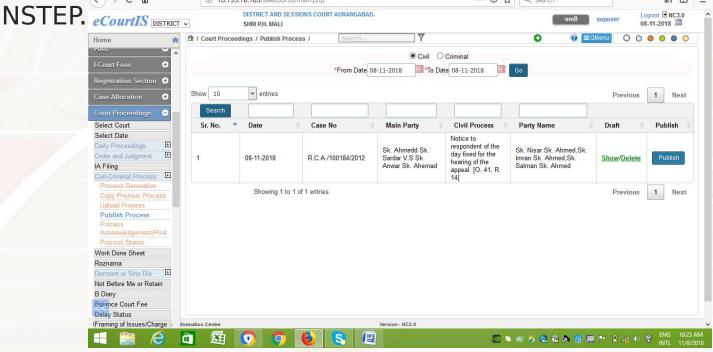


-- Draft of the process can be viewed finally.



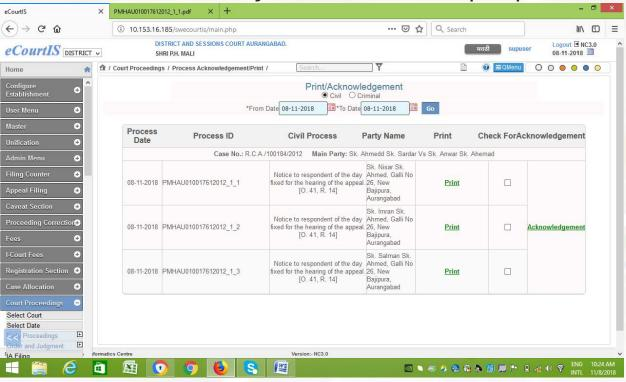
Publish Process

- --After draft is generated and found correct. Finally the process is to be published.
- --While Publishing the process Court user can again view the process of even delete the process (if some issue is seen)



Print Process/Acknowledgement

- --Through this Menu Item the published processes can be printed and common acknowledgement can also be printed if the process ID is common.
- -- Every Process in the country will have a unique process number.



Process -ID

- --Every Process will have unique number through out the country.
- --It will have the form of P-CNR-M-N
- --P Process
- -- CNR- CNR Number of the Case
- --M Process Number (Serial number of the process within the case)
- --N- Addressee number (Serial number of Addressee within the Process ID

For Example:

1st Process generated in the case with CNR - MHAU010017612012 for 3 different parties will have the process IDs as

PMHAU010017612012_1_1 --- Sk. Nisar Sk. Ahmed, Galli No 26, New Bajipura, Aurangabad PMHAU010017612012_1_2 --- Sk. Imran Sk. Ahmed, Galli No 26, New Bajipura, Aurangabad PMHAU010017612012_1_3 -- Sk. Salman Sk. Ahmed, Galli No 26, New Bajipura, Aurangabad

2nd Process generated in same Case for one single Other Party will have number as

Process ID Example

--All the published processes can be shown within a period for which from date and to date can be selected.

