



UTTARAKHAND

At A Glance

2014-15





Directorate of Economics and Statistics

Department of Planning

100/6, Neshvilla Road, Dehradun (Uttarakhand) - 248 001

Phone: 0135-2712604 Fax: 0135-2712604


www.des.uk.gov.in

Directorate of Economics and Statistics

Department of Planning 100/6, Neshvilla Road, Dehradun (Uttarakhand) www.des.uk.gov.in




2014-15 UTTARAKHAND *at a Glance*



Directorate of Economics and Statistics Department of Planning 100/6, Neshvilla Road, Dehradun (Uttarakhand) - 248 001

Phone: 0135-2712604 | Fax: 0135-2712604 | www.des.uk.gov.in







Uttarakhand Sachivalaya, Dehradun - 248001 Phone: 0135-2755177 (O)

0135-2650433 (O) Phone: 0135-2712827

Harish Rawat

MESSAGE

I have great pleasure that Directorate of Economics & Statistics, Planning Department Government of Uttarakhand has come out with Fourteenth Edition "Uttarakhand at a Glance 2014-15". Social and Economic indicators incorporated in this publication are very useful and will be helpful in policy making and planning for the development of the state.

> (Harish Rawat) Chief Minister. Govt. of Uttarakhand





Vidhan Bhawan Dehradun - 248001Phone: **0135-2665088** (O)

0135-2666380 (O) Phone: **0135-2748200** (R)

Dr. Indira Hridayesh

MESSAGE

I am pleased to note that the Directorate of Economics Statistics, Planning Department, Uttarakhand has brought out its fourteenth edition of a valuable publication "Uttarakhand at a Glance 2014-15". This is a compilation of key statistics on socio-economic indicators, which will be very useful for making Planning policies for different sectors of the economy of Uttarakhand.

I appreciate the efforts made by the officers and staff of the Directorate of Economics and Statistics, Uttarakhand who have been involved in this publication. Cooperation of all departments is appreciated also who made it a success.

(Dr. Indira Hridayesh) Minister,

Govt. of Uttarakhand



FOREWORD

I have great pleasure that the Directorate of Economics & Statistics (DES) has come out with the fourteenth edition of its valuable publication, "Uttarakhand at a Glance (2014-15)". This is a compilation of key statistics-from general information to the latest data available on various socio-economic indicators, and these indicators will be useful for making planning policies for different sectors of the economy.

I hope that data incorporated in this publication would be helpful for policy makers, and decision making. I request all readers to give us suggestions for the improvement of this publication which will be welcome.

I appreciate the efforts made by the officers and staff who are associated with this valuable publication and cooperation of various departments for providing data in time is admired also.

Dehradun

Dated: 23 Feb, 2016

(Dr. M.C. Joshi) Secretary (Planning) Govt. of Uttarakhand



ACKNOWLEDGEMENT

"Uttarakhand at a Glance (2014-15)" is fourteenth publication in this series. It provides socio—economic statistics, and portrays the economic potential, socio fabric and natural and human resource available in the State.

This publication would have not been possible without the support of various departments in supplying the data related to them. DES is indebted to them for their co-operation and help. Without their supports it was not possible to come out with the publication in time. Data incorporated in this publication would be useful for making planning policies for the various sectors of the economy.

"Uttarakhand at a Glance (2014-15)" is prepared by a team of proficient and committed economists and statisticians. I am happy to acknowledge the efforts and the hard work by Shri Sundarlal, Joint Director, Km. Chitra, Deputy Director, Shri A.S. Bisht, Economics & Statistics Officer, Shri Satendra Kumar, Additional Statistical Officer, Shri Brijesh Kumar, Assistant Statistical Officer, Shri Anil Kotiyal, Data Entry Operator.

Shri Sushil Kumar Addl. Director and Dr. Manoj Kumar Pant Joint Director gave cooperation also.

Though this publication has been prepared carefully but some errors can't be denied, therefore it is requested to pay attention towards the errors. Valuable comments and suggestions for improvement of the future issues of this publication.

I hope this edition would be help to the administrators, researches, planners, academicians and student etc.

Dehradun Dated: 4 Feb. 2016 (Y.S. Pandtey)
Director
Economics and Statistics
Uttarakhand, Dehradun.



CONTENTS

		PAGE NO.
1.	GENERAL INFORMATION	1
2.	DEMOGRAPHY	2-3
3.	AGRICULTURE	4-5
4.	IRRIGATION	5-6
5.	LIVESTOCK AND POULTRY	6
6.	FISHERIES	7
7.	HORTICULTURE	7
8.	SERICULTURE	7-8
9.	INDUSTRY	8
10.	EDUCATION	8-9
11.	PUBLIC HEALTH AND FAMILY WELFARE	9-10
12.	ELECTRICITY AND WATER SUPPLY	10-11
13.	TRANSPORT AND COMMUNICATION	11
14.	FOREST AND WILD LIFE	12





15.	TOURISM	13
16.	EMPLOYMENT	13
17.	BANKING	14
18.	STATE DOMESTIC PRODUCT	14
19.	SIXTH ECONOMIC CENSUS	15
20.	EXCISE	16
21.	TRADE AND COMMERCE	16
22.	SAINIK KALYAN AND PUNARWAS	16
23.	INTEGRATED CHILD DEVELOPMENT SCHEME	17
24.	FOOD AND CIVIL SUPPLY	17
25.	UTTARAKHAND RENEWABLE ENERGY DEVELOPMENT AGENCY (UREDA)	17
26.	YOUTH WELFARE AND PRANTIYA RAKSHAK DAL	18
27.	RURAL DEVELOPMENT	18
28.	SOCIAL WELFARE	19



GENERAL INFORMATION



S.No. Items	Year/ Period	Unit Statis	stics
(A) Geographical Data			
1. Latitude		28°43' N	to 31°27' N
2. Longitude		77°34' E	to 81°02' E
3. Geographical Area	2015	Sq. Km.	53483
(i) Hill	2015	Sq. Km.	46035
(ii) Plain	2015	Sq. Km.	7448
4. Forest Area	2015	Sq. Km.	38000
(B) Meteorological Data			
1. Rainfall			
(i) Average Rainfall	2014	m. ms.	1631
(ii) Actual Rainfall	2014	m. ms	1471
2. Temperature			
(i) Minimum (Mukteshwar)	2014	° C	- 3.9
(ii) Maximum (Dehradun)	2014	° C	40.4
(C) Administrative Units			
1. Divisions	2015	No.	02
2. Districts	2015	No.	13
3. Tehsils	2015	No.	100
Development Blocks	2015	No.	95
5. Nyaya Panchayats	2015	No.	670
6. Gram <i>Panchayats</i>	2015	No.	7956
7. (a) Census Villages (As per 2011 census)(i) Inhabited Villages	2011	No.	16793
(Including Forest Settlements)	2011	No.	15745
(ii) Un-inhabited Villages	2011	No.	1048
8. Town/ Urban Agglomeration	2011	NO.	1040
(i) Municipal Corporation	2015	No.	06
(ii) Nagar Palika Parishads	2015	No.	38
(iii) Nagar Panchayats	2015	No.	46
(iv) Cantonment Boards	2015	No.	09
(v) Census Towns	2015	No.	41
(vi) Industrial Townships	2015	No.	02
9. Development Authority	2015	No.	06
10. Lok Sabha Constituency	2015	No.	05
11. Rajya Sabha Constituency	2015	No.	03
12. <i>Vidhan Sabha</i> Constituency	2015	No.	70
13. Police Stations	2015	No.	153
a. (i) Rural	2015	No.	83
(ii) Urban	2015	No.	66
b. (i) G.R.P.	2015	No.	4
**			

DEMOGRAPHY

X.		1		
\$			V.	
	4			
E1701296		(1) X (1) X (1)		10

S.No	o. Items	Year/ Period	Unit	Statistics
(A)	Sex-wise, Area-wise distribution, Sex-Ratio,	. Child Sex-Ratio	and Density of Popula	ntion
1.	Total Population	2011	Lakh	100.86
	(i) Male	2011	Lakh	51.38
	(ii) Female	2011	Lakh	49.48
	(iii) Decennial Growth Rate	2001-11	Percentage	18.81
2	Rural Population			
	Total	2011	Lakh	70.37
	(i) Male	2011	Lakh	35.19
	(ii) Female	2011	Lakh	35.18
3	Urban Population			
	Total	2011	Lakh	30.50
	(i) Male	2011	Lakh	16.19
	(ii) Female	2011	Lakh	14.31
4	Sex Ratio	2011	Females/'000 males	963
5	Child Sex Ratio (Population 0-6 age group)	2011	Females/'000 males	890
6	Density of population	2011	Per sq. k.m	189
(B)	Scheduled Castes			
1.	Total Population	2011	Lakh	18.93
	(i) Male	2011	Lakh	9.69
	(ii) Female	2011	Lakh	9.24
2.	Rural Population	2011	Lakh	14.97
	(i) Male	2011	Lakh	7.61
	(ii) Female	2011	Lakh	7.36
(C)	Scheduled Tribes			
1.	Total Population	2011	Lakh	2.92
	(i) Male	2011	Lakh	1.49
	(ii) Female	2011	Lakh	1.43
2.	Rural Population	2011	Lakh	2.65
	(i) Male	2011	Lakh	1.35
	(ii) Female	2011	Lakh	1.30
(D)	Religion wise breakup			
1.	Hindus	2011	Lakh	83.69
2.	Muslims	2011	Lakh	14.07
3.	Christians	2011	Lakh	0.38
4.	Sikhs	2011	Lakh	2.36
5.	Buddhists	2011	Lakh	0.15
6.	Jains	2011	Lakh	0.09
7.	Others & Religion not stated	2011	Lakh	0.13
(E)	Literates (7 Years Age or above)			
1.	Total	2011	Lakh	68.81

S.No	o. Items	Year/ Period	Unit	Statistics
	(i) Male	2011	Lakh	38.64
	(ii) Female	2011	Lakh	30.17
(F)	Literacy Rate			
1.	Total	2011	Percentage	78.80
	(i) Male	2011	Percentage	87.40
	(ii) Female	2011	Percentage	70.00
2.	Scheduled Castes			
	Total	2011	Percentage	74.41
	(i) Male	2011	Percentage	84.34
	(ii) Female	2011	Percentage	64.05
3.	Scheduled Tribes			
	Total	2011	Percentage	73.88
	(i) Male	2011	Percentage	83.56
	(ii) Female	2011	Percentage	63.89
(G)	Sex-wise Labour Force (Total Workers)			
1.	Total	2011	Lakh	38.72
	(i) Male	2011	Lakh	25.52
	(ii) Female	2011	Lakh	13.20
2.	Rural	2011	Lakh	28.86
	(i) Male	2011	Lakh	17.27
	(ii) Female	2011	Lakh	11.59
(H)	Category-wise Labour Force			
1.	Main Workers	2011	Lakh	28.71
	(i) Cultivators	2011	Lakh	10.46
	(ii) Agricultural Labourers	2011	Lakh	2.47
	(iii) Household Industry Workers	2011	Lakh	0.77
	(iv) Other Workers	2011	Lakh	15.01
2.	Marginal Workers	2011	Lakh	10.01
	(i) Cultivators	2011	Lakh	5.35
	(ii) Agricultural Labourers	2011	Lakh	1.56
	(iii) Household Industry Workers	2011	Lakh	0.37
	(iv) Other Workers	2011	Lakh	2.73
<i>(I)</i>	Disability			
	(i) No. of disabled persons	2011	Lakh	1.85
	(i) Percentage of disability	2011	Percentage	1.84
(J)	CBR, CDR and IMR (S.R.S. Data)			
1.	Crude Birth Rate	2013	Per '000 of Popu.	18.2
	(i) Rural	2013	Per '000 of Popu.	18.9
	(ii) Urban	2013	Per '000 of Popu.	15.7
2.	Crude Death Rate	2013	Per '000 of Popu.	6.1
	(i) Rural	2013	Per '000 of Popu.	6.4
	(ii) Urban	2013	Per '000 of Popu.	4.8
3.	Infant Mortality Rate	2013	Per '000 of Live Births	32
	(i) Rural	2013	Per '000 of Live Births	34
	(ii) Urban	2013	Per '000 of Live Births	22

AGRICULTURE

			设施 的。	44年
S.No	o. Items	Year/ Period	Unit	Statistics
(A)	Land-use			
1.	Total Reported Area	2013-14	Hectare	5992272
2.	Forest Area	2013-14	Hectare	3799953
3.	Culturable Waste Land	2013-14	Hectare	316898
4.	Fallow Land	2013-14	Hectare	142921
	(i) Current Fallow	2013-14	Hectare	56760
	(ii) Fallow Land other than Current Fallow	2013-14	Hectare	86161
5.	Barren & Unculturable Land	2013-14	Hectare	228016
6.	Land under Non-agricultural Uses	2013-14	Hectare	222173
7.	Permanent Pasture & Other Grazing Land	2013-14	Hectare	192098
8.	Land under Misc., Tree Crops and Groves	2013-14	Hectare	389183
	not included in Net Area Sown			
9.	Net Area Sown	2013-14	Hectare	701030
(B)	Area Under Principal Crops (Provisional)			
1.	Cereals	2014-15	Hectare	817594
	(i) Rice	2014-15	Hectare	247862
	(ii) Wheat	2014-15	Hectare	347758
	(iii) Barley	2014-15	Hectare	21280
	(iv) Maize	2014-15	Hectare	24537
	(v) Manduwa	2014-15	Hectare	112881
	(vi) Sanwan	2014-15	Hectare	55917
	(vii) other	2014-15	Hectare	7359
2.	Pulses	2014-15	Hectare	66334
	(i) Urad	2014-15	Hectare	13598
	(ii) Masoor	2014-15	Hectare	12395
	(iii) Peas (Mattar)	2014-15	Hectare	7795
	(iv) Gahat (Kulthi)	2014-15	Hectare	14282
	(v) Rajma	2014-15	Hectare	6043
	(vi) Gram	2014-15	Hectare	672
	(vii) Bhatt (Black Soyabean)	2014-15	Hectare	6472
	(viii) Other pulses	2014-15	Hectare	5077
3.	Oil Seeds	2014-15	Hectare	31567
	(i) Rape and Mustard	2014-15	Hectare	16219
	(ii) Seasmum (Til)	2014-15	Hectare	1625
	(iii) Groundnut	2014-15	Hectare	966
	(iv) Soyabean	2014-15	Hectare	12757
4.	Other Crops			
	(i) Sugarcane	2014-15	Hectare	101715
	(ii) Onion	2014-15	Hectare	2696
(C)	Agriculture Productivity (Provisional)			
1.	Cereals	2014-15	Qtl./ Hectare	18.72
	(i) Rice	2014-15	Qtl./ Hectare	22.60
	(ii) Wheat	2014-15	Qtl./ Hectare	18.81
	(iii) Barley	2014-15	Qtl./ Hectare	11.49

S.No	o. Items	Year/ Period	Unit	Statistics
	(iv) Maize	2014-15	Qtl./ Hectare	21.77
	(v) Manduwa	2014-15	Qtl./ Hectare	13.80
	(vi) Sanwan	2014-15	Qtl./ Hectare	13.90
2.	Pulses	2014-15	Qtl./ Hectare	7.91
	(i) Urad	2014-15	Qtl./ Hectare	7.29
	(ii) Masoor	2014-15	Qtl./ Hectare	7.93
	(iii) Peas (Mattar)	2014-15	Qtl./ Hectare	9.69
	(iv) Gahat (Kulthi)	2014-15	Qtl./ Hectare	7.65
	(v) Rajma	2014-15	Qtl./ Hectare	7.13
	(vi) Gram	2014-15	Qtl./ Hectare	8.24
	(vii) Bhatt (Black Soyabean)	2014-15	Qtl./Hectare	8.02
3.	Oil Seeds	2014-15		9.07
	(i) Rape and Mustard	2014-15	Qtl./ Hectare	6.85
	(ii) Seasmum (Til)	2014-15	Qtl./ Hectare	2.71
	(iii) Groundnut	2014-15	Qtl./ Hectare	11.09
	(iv) Soyabean	2014-15	Qtl./ Hectare	12.54
4.	Other Crops	2014-15		
	(i) Sugarcane	2014-15	Qtl./ Hectare	603.13
	(ii) Onion	2014-15	Qtl./ Hectare	53.33
(D)	Operational Holdings			
1.	No. of Marginal Holdings (<1.0 Hect.)	2010-11	'000 No.	672
2.	No. of Small Holdings (1.0 - 2.0 Hect.)	2010-11	'000 No.	157
3.	No. of Semi Medium and Medium	2010-11	'000 No.	82
	Holdings (2-10 Hect.)			
4.	No. of Large Holdings (>10 Hect.)	2010-11	'000 No.	1
5.	Area under marginal Holdings	2010-11	'000 Hectare	296
6.	Area under Small Holdings	2010-11	'000 Hectare	225
7.	Area under Semi Medium and Medium Holdings	2010-11	'000 Hectare	270
8.	Area under Large Holdings	2010-11	'000 Hectare	25
(E)	Fertiliser Consumption			
1.	Nitrogen (N)	2014-15	M. T.	131480
2.	Phosphorus (P)	2014-15	M. T.	23562
3.	Potash (K)	2014-15	M. T.	7196

IRRIGATION



S.No	o. Items	Year/ Period	Unit	Statistics
(A)	Net and Gross Irrigated Area			
1.	Canals	2013-14	Hectare	79463
2.	Tube Wells	2013-14	Hectare	209772
3.	Other Wells	2013-14	Hectare	15944
4.	Tanks	2013-14	Hectare	57

5.	Other Sources	2013-14	Hectare	22868
6.	Net Irrigated Area (NIA)	2013-14	Hectare	328104
7.	Gross Irrigated Area (GIA)	2013-14	Hectare	544084
(B)	Irrigation Infrastructure			
1.	Length of Canals	2014-15	Km.	12215
2.	Length of Lift Canals	2014-15	Km.	278
3.	Tube Wells (State)	2014-15	No.	1353
4.	Pump Sets (Boring/ Free Boring)	2014-15	No.	55456
5.	Hauj	2014-15	No.	36761
6.	Gool	2014-15	Km.	29785
7.	Hydrum	2014-15	No.	1476
8.	C.C.A. Under State Canal	2014-15	Lakh Hect.	3.437
9.	Revenue Collection by Irrigation	2014-15	Lakh	244.40

LIVESTOCK AND POULTRY

		100		
S.No	. Items	Year/ Period	Unit	Statistics
(A)	Veterinary Services			
1.	Infrastructure			
	(i) Veterinary Hospitals	2014-15	No.	317
	(ii) 'D' Category Veterinary Hospitals	2014-15	No.	11
	(iii) Livestock Centres	2014-15	No.	748
	(iv) A. I. Centres/Sub Centres	2014-15	No.	671
(B)	Livestock			
1.	(A) Cattle	2012	No.	2006053
	(i) Indigenous	2012	No.	1508461
	(ii) Exotic and crossbreed	2012	No.	497592
	(B) Buffalo	2012	No.	987775
2.	Yak	2012	No.	62
3.	Other Livestock			
	(i) Sheep (Desi & Cross Breed)	2012	No.	368756
	(ii) Goats	2012	No.	1367413
	(iii) Horses, Mules, Ponnies, Donkeys and camel	2012	No.	44764
	(iv) Pig (Desi & Cross Breed)	2012	No.	19907
	(v) Other Animals (Dogs, Elephant & Rabbits)	2012	No.	227182
4.	Total Livestock [Excluding cat. 3 (v)]	2012	No.	4794730
(C)	Poultry	2012	No.	4641937
1.	Hen/ Cock/ Chicks	2012	No.	4610364
2.	Other Birds	2012	No.	31573

FISHERIES



S.No	o. Items	Year/ Period	Unit	Statistics
1.	Departmental Fish Farms	2014-15	No.	10
2.	(i) Fish Production	2014-15	'000 M.T.	4.020
	(ii) Value of Production	2014-15	` Lakh	4686.95
3.	Production of Fish Seed	2014-15	No. Lakh	485.71

HORTICULTURE



S.No. Items	Year/ Period	Unit	Statistics	
(A) Horticulture Services				
1. Infrastructure				
(i) Horticulture Mobile Teams	2014-15	No.	289	
(ii) Fruit Preservation Centres	2014-15	No.	49	
(iii) State Nurseries/Orchards	2014-15	No.	95	
(B) Coverage and Production				
1. Fruits				
(i) Area	2013-14	Hectare	202194	
(ii) Production	2013-14	M.T.	758238	
2. Vegetables				
(i) Area	2013-14	Hectare	65200	
(ii) Production	2013-14	M.T.	636193	
3. Potato				
(i) Area	2013-14	Hectare	25743	
(ii) Production	2013-14	M.T.	446959	
(iii) Productivity	2013-14	M.T./Hectare	17.36	
=				

SERI CULTURE



S.No. Items		Year/ Period	Unit	Statistics
1.	Government Sericulture Farms			
	(i) Farms	2014-15	No.	72

	(ii) Area	2014-15	Acre.	486
2.	Mulberry Plantation			
	(i) In Government Farms	2014-15	Thousand	30.00
	(ii) In private Farms	2014-15	Thousand	20.00
3.	Cocoon Production	2014-15	Kg.	214000





S.No	o. Items	Year/ Period	Unit	Statistics	
(A)	Rural and Small Scale Industries				
1.	Khadi Udhyog/Gramodhyog Units	2014-15	No.	995	
2.	Small Scale Industries (SSIs)	2014-15	No.	47478	
3.	Total Employees of Khadi Units	2014-15	No.	3955	
4.	Total Employees of SSIs	2014-15	No.	220880	
(B)	Factories [Regd. under Factories Act, 19-	48-Section 2M(I) and 2	M(II)] (Provision	nal)	
1.	No. of Factories	2013-14	No.	2936	
2.	No of Workers	2013-14	No.	312131	
3.	Total Persons Engaged	2013-14	No.	386654	
4.	Value of Product & by Product	2013-14	` Lakh	16911331	
5.	Net Value Added	2013-14	` Lakh	3786410	
6.	Value of Output	2013-14	` Lakh	17725377	
7.	Gross Fixed Capital Formation	2013-14	` Lakh	555210	
8.	Profits	2013-14	` Lakh	2743554	

EDUCATION



S.No	. Items	Year/ Period	Unit	Statistics
(A)	Basic/ Secondary Education			
1.	No. of Schools/ Colleges	2014-15	No.	23786
	(i) Junior Basic	2014-15	No.	15517
	(ii) Senior Basic	2014-15	No.	4841
	(iii) High School/ Intermediate	2014-15	No.	3428
2.	No. of Students	2014-15	No.	2430105
	(i) Junior Basic	2014-15	No.	772174
	(ii) Senior Basic	2014-15	No.	434341
	(iii) High School/ Intermediate	2014-15	No.	1223590
3.	No. of Teachers	2014-15	No.	101411

S.No	o. Items	Year/ Period	Unit	Statistics
	(i) Junior Basic	2014-15	No.	41462
	(ii) Senior Basic	2014-15	No.	22478
	(iii) High School/ Intermediate	2014-15	No.	37471
(B)	Higher Education			
1.	No. of Institutions	2014-15	No.	138
	(i) Degree/Post Degree Colleges	2014-15	No.	116
	(ii) Central Universities	2014-15	No.	01
	(iii) State Universities	2014-15	No.	09
	(iv) Private Universities	2014-15	No.	06
	(iv) Deemed Universitie	2014-15	No.	04
	(vi) Indian Institute of Technology	2014-15	No.	01
	(Central University)			
	(vii) Agriculture & Technology Univ.	2014-15	No.	01
2.	No. of Students	2014-15	No.	158994
	(i) Degree/Post Degree Colleges	2014-15	No.	133830
	(ii) Universities	2014-15	No.	25164
3.	No. of Teachers	2014-15	No.	1204
	(i) Degree/Post Degree Colleges	2014-15	No.	1079
	(ii) Universities (Kumaun and Uttarakhand	2014-15	No.	297
	Open Universities)			
(C)	Vocational and Technical Education			
1.	Industrial Training Institutes	2014-15	No.	174
	(i) Sanctioned Seats	2014-15	No.	10111
	(ii) Admission	2014-15	No.	6364
2.	Polytechnics	2014-15	No.	53
	(i) Sanctioned Seats	2014-15	No.	13931
	(ii) Admission	2014-15	No.	10383
3.	Distt. Instt. of Educ. Training	2014-15	No.	13
	(i) Sanctioned Seats	2014-15	No.	1216
	(ii) Admission	2014-15	No.	1075

PUBLIC HEALTH AND FAMILY WELFARE



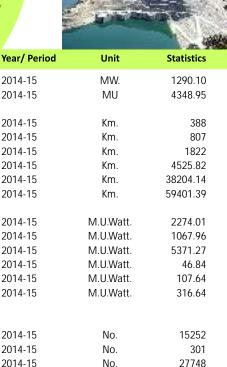
S.No. Ite	ems	Year/ Period	Unit	Statistics	
(A) State	(A) State Allopathic Hospitals and Dispensaries				
(i)	District Level Hospitals	2014-15	No.	13	
(ii)	District Female Hospitals	2014-15	No.	7	
(iii) Base Hospitals	2014-15	No.	03	
(iv) P.H.C./ Additional P.H.C.	2014-15	No.	258	
(v)	Community Health Centres	2014-15	No.	59	
(vi) State Allopathic Hospitals	2014-15	No.	321	
(vi	ii) Joint/ Women Hospitals	2014-15	No.	46	
(vi	ii) Tehsil/ Distt. Level Post Portem Centres	2014-15	No.	24	

S.No. Items	Year/ Period	Unit	Statistics
(ix) Health Posts	2014-15	No.	09
(x) Tuberculosis Hospitals/Clinics	2014-15	No.	18
(xi) Leprosy Hospitals	2014-15	No.	03
(xii) Beds in Govt. Hospitals	2014-15	No.	9149
(xiii) State Mental health institute	2014-15	No.	01
(B) Family Welfare Services			
(i) Women & Child Welfare Centres	2014-15	No.	02
(ii) Main Centres	2014-15	No.	84
(iii) Women & Child Welfare Sub-Centres	2014-15	No.	1849
(C) Ayurvedic & Unani Hospitals			
(i) Ayurvedic Hospitals	2014-15	No.	544
(ii) Unani Hospitals	2014-15	No.	05
(D) Homeopathic Hospitals/Dispensaries	2014-15	No.	109

2014-15

2014-15

ELECTRICITY AND WATER SUPPLY



No.

No.

284225

15430

S.No. Items

Installation Capacity

Electricity Consumption

Length of Lines

(i) 400 KV

(ii) 220 KV

(iii) 132 KV

(iv) 33 KV

(v) 11 KV

(i) Domestic

(iii) Industrial

(ii) Commercial

(v) Agriculture

(ii) UREDA

(iv) Street Lighting

Rural Electrification

(vi) Water Works/Waste Disposal

Energised Pump Sets/ Tube Wells

Inhabited Revenue Villages Covered

Electrified Inhabited Revenue Villages (i) Uttarakhand Power Corporation

(vi) LT

Electricity Generated (Gross)

(A)

(B)

(C)

(D)

(E)

2.

3.

(F)

1.

Kuteer Jyoti Connections

Drinking Water Supply

S.No	o. Items	Year/ Period	Unit	Statistics
2.	Population Covered	2014-15	No. Lakh	72.19
	(i) Fully Covered	2014-15	No. Lakh	40.40
	(ii) Partially Covered	2014-15	No. Lakh	31.79
3.	Scarcity Villages	2014-15	No.	2
4.	Scarcity Hamlets			
	(i) Covered	2014-15	No.	21323
	(ii) Partially Covered (P.C.)	2014-15	No.	20221
5.	Hand Pump Installed by			
	(i) Jal Nigam	2014-15	No.	33685
	(ii) Jal Sansthan	2014-15	No.	8945
6.	"Uttarakhand Koop" installed by Jal Sansthan	2014-15	No.	1653

TRANSPORT AND COMMUNICATION



FOREST AND WILDLIFE

S.No	. Items	Year/ Period	Unit	Statistics
(A)	Classification of Forest Area According to Leg	gal Status		
1.	Reserved Forests	2014-15	Sg. Km.	26547
	(a) Reserved Forests under the Control/	2014-15	Sq. Km.	24265
	Management of Forest Department		·	
	(b) Reserved Forests which is Completely	2014-15	Sg. Km.	2248
	Recorded in Van Panchayats		·	
	(c) Reserved Forests under the Control/	2014-15	Sq.Km.	34
	Management of other Govt. Agencies			
2.	Protected Forests	2014-15	Sq. Km.	9885
	(a) Protected Forests Under the Control/	2014-15	Sq.Km	99
	Management of Forest Department			
	(b) Unclassified and Vasted Forests under	2014-15	Sq.Km	55
	the control/Management of Forest			
	Department, which have Legal Status of			
	Protected Forest			
	(c) Civil and Soyam Forests Under the	2014-15	Sq.km	4769
	Control of Revenue Department			
	(d) Under the Control of Forest	2014-15	Sq.Km	4962
	Panchayats as Village Forests			
3.	Private Forest (Municipal & Cantonment etc)	2014-15	Sq. Km.	124
(B)	Growing Stock & Forest Produce Statistics			
1.	Estimated Growing Stock	2012-13	'000 Cu. m.	206192
2.	Timber Production	2014-15	Cu. m. ound	239521
3.	Fire Wood Production	2014-15	Cu. m. tack	171266
4.	Resin (NTFP) Production	2014-15	Quintals	144153
(C)	Wildlife	2014 15		
1.	National Park	2014-15	No	,
	(i) Number	2014-15	No.	6
2	(ii) Area	2014-15	Sq. Km.	4915
2.	Wildlife Sanctuary	2014-15	No.	7
	(i) Number (ii) Area	2014-15 2014-15	Sq. Km.	2690
3.		2014-13	oq. KIII.	2090
٥.	Important Wild Animals (i) Tiger	2014	No.	340
	(ii) leopard	2008	No.	2335
	(iii) Elephant	2008	No.	1346
	(iv) Musk Deer	2008	No.	376
	(v) Black Bear	2008	No.	1935
	(vi) Sloth Bear	2008	No.	1733
	(vii) Brown Bear	2008	No.	14
	(vii) Drown boai	2000	INO.	1.7

TOURISM

S.N	o. Items	Year/ Period	Unit	Statistics
(A)	Infrastructure			
1.	Tourist Places	2014-15	No.	327
2.	Tourist Rest Houses	2014-15	No.	175
3.	Raien Basera (Night Shelters)	2014-15	No.	32
4.	Beds in T.R.H.	2014-15	No.	6142
5.	Beds in Raien Basera	2014-15	No.	1560
6.	Hotels & paying guest Houses	2014-15	No.	4436
	(as on 31-12-2015)			
7.	Dhramshala (as on 31-12-2015)	2014-15	No.	883
(B)	Tourist Arrival			
1.	In Tourist Places (including Pilgrims)	2015	No. Lakh	294.85
	(i) Indian Tourist	2015	No. Lakh	293.74
	(ii) Foreign Tourist	2015	No. Lakh	1.11
2.	In Important National Parks and	2014-15	No.	322936
	Wild Life Sanctuaries			
	(i) Indian Tourist	2014-15	No.	313652
	(ii) Foreign Tourist	2014-15	No.	9284

EMPLOYMENT

			NAME OF TAXABLE PARTY.	The state of the s	i
S.No	o. Items	Year/ Period	Unit	Statistics	
(A)	Employment Statistics				
1.	Employment Exchanges	2014-15	No.	24	
2.	Registrations during the Year	2014-15	No.	147558	
3.	Employed during the Year	2014-15	No.	463	
4.	No. of Unemployed Persons Registered in	2014-15	No.	869665	
	Live Register as on 31.03.2015				
5.	Total State Govt. Employees	2014-15	No.	153969	

BANKING

S.No	o. Items	Year/ Period	Unit	Statistics	
(A)	Number of Bank Branches	2014-15	No.	2113	
1.	Nationalised Bank	2014-15	No.	1417	
2.	Regional Rural Bank	2014-15	No.	287	
3.	Other Private Banks	2014-15	No.	157	
4.	Distt. Co-operative Bank	2014-15	No.	10	
5.	Branches of Co-operative Bank	2014-15	No.	242	
(B)	Credit-Deposit & C:D Ratio of all Banks				
1.	Deposits	2014-15	` Crore	82661	
2.	Advances	2014-15	` Crore	46228	
3.	C.D. Ratio	2014-15	Percentage	56	
4.	Loan Disbursement in Priority Sector	2014-15	` Crore	10407	
	(i) Agri. and Allied Services	2014-15	` Crore	4915	
	(ii) Small Scale Industries & Others	2014-15	` Crore	5492	
5.	Advances to Weaker Section	2014-15	` Crore	7814	

STATE DOMESTIC PRODUCT



S.No	o. Items	Year/ Period	Unit	Statistics
(A)	Gross State Domestic Product (Advance)			
1.	At Current Prices	2014-15	` Lakh	13872254
	(i) Primary Sector	2014-15	` Lakh	2142290
	(ii) Secondary Sector	2014-15	` Lakh	4922352
	(iii) Tertiary Sector	2014-15	` Lakh	6807612
2.	Per Capita GSDP	2014-15	`	132825
(B)	Net State Domestic Product (Advance)			
Ì.	At Current Prices	2014-15	` Lakh	12076646
	(i) Primary Sector	2014-15	` Lakh	1922801
	(ii) Secondary Sector	2014-15	` Lakh	3809743
	(iii) Tertiary Sector	2014-15	` Lakh	6344102
2.	Per Capita NSDP	2014-15	`	115632
(C)	Gross State Domestic Product at	2012-13	` Lakh	6541424
	Constant Prices (2004-05)	(Provisional)		
	(Quick)	2013-14	` Lakh	7092553
	(Advance)	2014-15	` Lakh	7755209
(D)	Annual Growth Rate	2012-13	Percentage	7.45
		(Provisional)		
	(Quick)	2013-14	Percentage	8.43
	(Advance)	2014-15	Percentage	9.34

SIXTH ECONOMIC CENSUS (Provisional)



S.No	o. Items	Year/ Period	Unit	Statistics
(A)	No. Of Establishments	2012-13	No.	402335
	(i) Rural	2012-13	No.	235345
	(ii) Urban	2012-13	No.	166990
(B)	Outside Household with fixed structure	2012-13	No.	250475
	(i) Rural	2012-13	No.	134794
	(ii) Urban	2012-13	No.	115681
(C)	Outside Household without fixed structure	2012-13	No.	44242
	(i) Rural	2012-13	No.	24208
	(ii) Urban	2012-13	No.	20034
(D)	Inside Household	2012-13	No.	107618
	(i) Rural	2012-13	No.	76343
	(ii) Urban	2012-13	No.	31275
(E)	Persons Employed			
	(1) Salaried	2012-13	No.	632270
	(a) Male	2012-13	No.	491699
	(i) Rural	2012-13	No.	221932
	(ii) Urban	2012-13	No.	269797
	(b) Female	2012-13	No.	140571
	(i) Rural	2012-13	No.	84607
	(ii) Urban	2012-13	No.	55964
	(2) Non Salaried	2012-13	No.	424751
	(a) Male	2012-13	No.	358018
	(i) Rural	2012-13	No.	194429
	(ii) Urban	2012-13	No.	163589
	(b) Female	2012-13	No.	66733
	(i) Rural	2012-13	No.	47076
	(ii) Urban	2012-13	No.	19657
(F)	Total Persons Employed			
	(Salaried + Non salaried)			
	Total	2012-13	No.	1057021
	(i) Rural	2012-13	No.	548044
	(ii) Urban	2012-13	No.	508977
	(a) Male	2012-13	No.	849717
	(i) Rural	2012-13	No.	416361
	(ii) Urban	2012-13	No.	433356
	(b) Female	2012-13	No.	207304
	(i) Rural	2012-13	No.	131683
/	(ii) Urban	2012-13	No.	75621
(G)	Handicraft / Handloom Establishments	2012-13	No.	10516
	(i) Rural	2012-13	No.	6625
	(ii) Urban	2012-13	No.	3891

EXCISE

S.No	. Items	Year/ Period	Unit	Statistics
1.	No. of Distilleries	2014-15	No.	4
2.	Alcohol Produced in the State	2014-15	000' bulk litre	85952
3.	Allotted Wine Shops	2014-15	No.	526
4.	Revenue from State Excise	2014-15	` Crore	1486.74

TRADE & COMMERCE

S.N	o. Items	Year/ Period	Unit	Statistics	
1.	Total tax. Collected from Commercial Tax, Stamp & Registration & Entertainment	2014-15	` Crore	6192.45	
2.	Total No. of Traders	2014-15	No.	146144	

SAINIK KALYAN **EVAM PUNARWAS**



INTEGRATED CHILD DEVELOPMENT SCHEME

S.No	. Items	Year/ Period	Unit	Statistics
1.	Anganwadi Centres under Child Development Projects	2014-15	No.	19430
2.	Beneficiaries			
	Registered			
	Total	2014-15	No.	1285111
	(i) Children 0-6 years	2014-15	No.	905520
	(ii) Expectant and Nursing Women	2014-15	No.	193593
	(iii) Adolescent Girls registered	2014-15	No.	185998

FOOD AND CIVIL SUPPLY



UTTARAKHAND RENEWABLE ENERGY **DEVELOPMENT AGENCY (UREDA)**

		100	The second second	The second second
S.No. Items		Year/ Period	Unit	Statistics
1.	Community Solar Cooker	2014-15	No.	400
2.	Improved Gharat	2014-15	No.	73
3.	Solar Photo Programme			
	(i) Solar Lantern	2014-15	No.	617
	(ii) Solar Light-Street	2014-15	No.	5013

YOUTH WELFARE AND PRANTIYA RAKSHAK DAL

			1.64		
S.N	o. Items	Year/ Period	Unit	Statistics	
1.	Mahila Mangal Dal (Operational)	2014-15	No.	3913	
2.	Yuvak Mangal Dal (Operational)	2014-15	No.	3649	
3.	Vyayamshalas	2014-15	No.	31	
4.	Youth Hostels	2014-15	No.	5	

RURAL DEVELOPMENT



SOCIAL WELFARE



S.N	o. Items	Year/ Period	Unit	Statistics	
Α	Distribution of Scholarships				
1.	Scheduled Castes				
	(i) Students	2014-15	No.	543009	
	(ii) Amount	2014-15	` Lakh	14042.43	
2.	Scheduled Tribes				
	(i) Students	2014-15	No.	83722	
	(ii) Amount	2014-15	` Lakh	3705.98	
3.	Other Backward Classes				
	(i) Students	2014-15	No.	84467	
	(ii) Amount	2014-15	` Lakh	3744.61	
4.	Handicapped				
	(i) Students	2014-15	No.	2376	
	(ii) Amount	2014-15	` Lakh	22.29	
В	Distribution of Pension				
1.	Old Age				
	(i) Pensioners	2014-15	No.	371386	
	(ii) Amount	2014-15	` Lakh	34240.96	
2	Handicapped				
	(i) Pensioners	2014-15	No.	61386	
	(ii) Amount	2014-15	` Lakh	5938.21	
3.	Widows				
	(i) Pensioners	2014-15	No.	122527	
	(ii) Amount	2014-15	` Lakh	11402.61	
4	Farmer				
	(i) Pensioners	2014-15	No.	10862	
	(ii) Amount	2014-15	` Lakh	359.13	



PLANNING DEPARTMENT GOVERNMENT OF UTTARAKHAND

Important Phone Numbers

Secretary, Planning	0135-2711881
Additional Secretary, Planning	0135-2711106

DIRECTORATE OF ECONOMICS AND STATISTICS

Important Phone Numbers

Director	0135- 2654871
Additional Director	0135- 2655572
Joint Director	0135- 2655571

Divisional Offices

Deputy Director, Garhwal Mandal Pauri	01368- 222362
Deputy Director, Kumaon Mandal, Haldwani	05946- 222465

District Offices

Economics and Statistics Officers

1.	Uttarkashi	01374- 222292
2.	Chamoli	01372- 252229
3.	Tehri Garhwal	01376- 232075
4.	Dehradun	0135- 2652319
5.	Pauri Garhwal	01368- 223185
6.	Rudraprayag	01364- 233685
7.	Haridwar	01334- 239377
8.	Pithoragarh	05964- 225742
9.	Almora	05962- 230321
10.	Nainital	05942- 248414
11.	Udham Singh Nagar	05944- 250260
12.	Bageshwar	05963- 220725
13.	Champawat	05965- 230983