$\bigcirc$ 

₿

Ministry of Health and Family Welfare

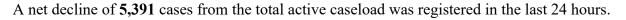
## India's Active Caseload continues to decline, stands at 2.83 lakh today

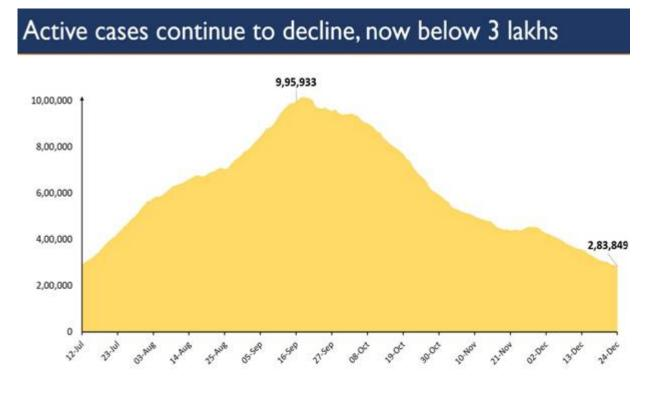
# Less than 30K daily cases continuously since past 11 days

### Daily Fatalities less than 400 for the past 12 days

Posted On: 24 DEC 2020 11:03AM by PIB Delhi

The ongoing trend of contraction of India's total active cases continues. The active caseload of the country stands at **2,83,849 today**. The share of Active Cases in the total Positive Cases has further shrunk to **2.80%**.

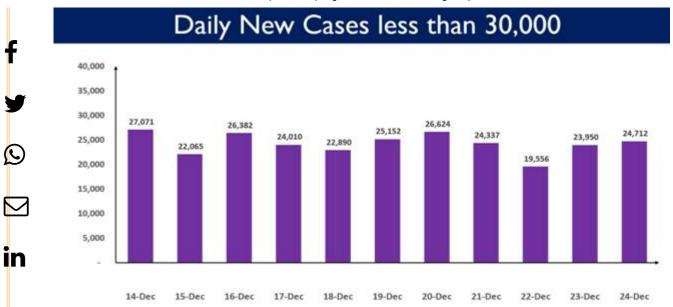




Daily recoveries have outnumbered the daily new cases since nearly a month (27 days). In the last 24 hours, only 24,712 persons were found to be COVID positive in the country. During the same period, 29,791 new recoveries were registered ensuring drop in the Active Caseload.

India has recorded less than 30,000 daily new cases continuously since the last 11 days.

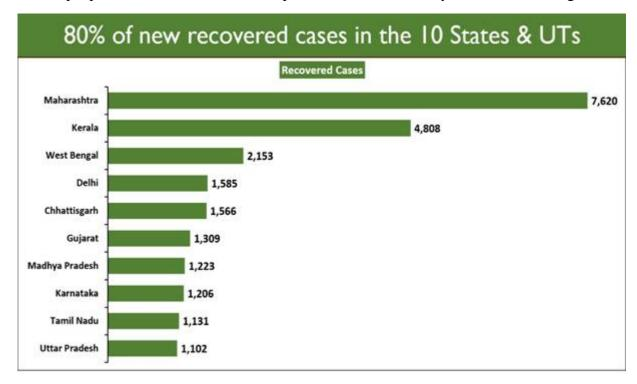
https://www.pib.gov.in/PressReleasePage.aspx?PRID=1683241



Total Recoveries are nearing 97 lakhs (96,93,173). The Recovery Rate has also increased to 95.75%.

**79.56%** of the new recovered cases are observed to be concentrated in 10 States/UTs.

Maharashtra has reported the maximum number of single day recoveries with 7,620 newly recovered cases. 4,808 people recovered in Kerala in the past 24 hours followed by 2,153 inWest Bengal.



#### 76.48% of the new cases are from 10 States and UTs.

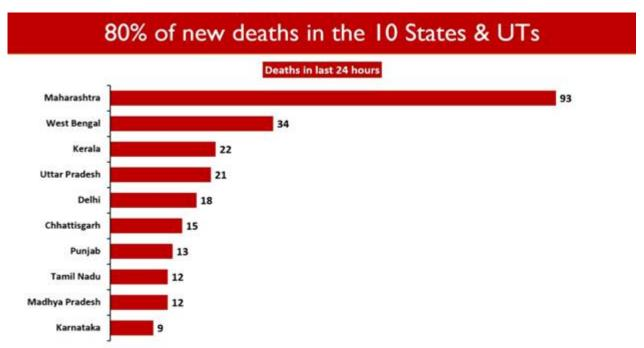
Kerala continues to report the highest daily new cases at 6,169. It is followed by Maharashtra and West Bengal with 3,913 and 1,628 new cases, respectively.

https://www.pib.gov.in/PressReleasePage.aspx?PRID=1683241



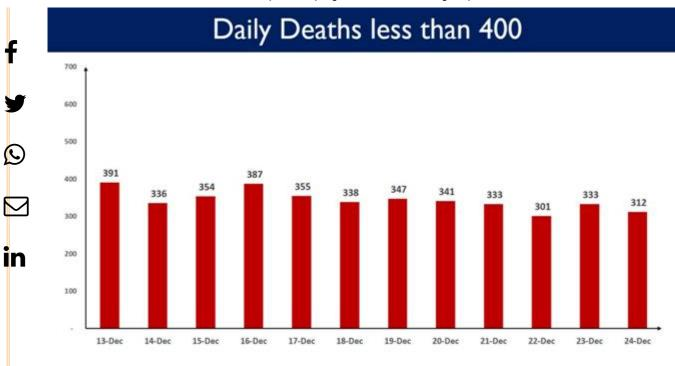
312case fatalities have been reported in the past 24 hours.

Ten States/UTs account for **79.81%** of new deaths. Maharashtra saw the maximum casualties (93).West Bengal and Kerala follow with 34 and 22 daily deaths, respectively.



Daily deaths in India are on a sustained decline. Less than 400 daily deaths have been registered for the last 12 days.

https://www.pib.gov.in/PressReleasePage.aspx?PRID=1683241



\*\*\*\*

#### MV/SJ HFW/COVID States data/24<sup>th</sup> December 2020/1

(Release ID: 1683241) Visitor Counter: 171

Read this release in: Urdu , Hindi , Marathi , Manipuri , Bengali , Punjabi , Gujarati , Odia , Tamil , Telugu , Kannada , Malayalam