\bigcirc

in

₿

Ministry of Health and Family Welfare

On a steady downhill, India's Active Caseload further drops to 3.05 Lakh

Less than 40,000 Daily New Cases recorded continuously since the last 21 days

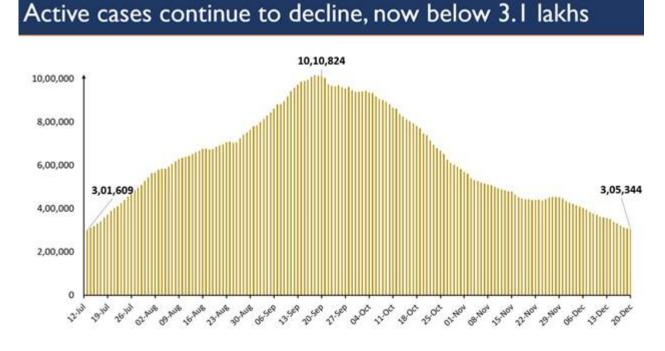
10 States/UTs account for 66% of Total Active Cases in the country

Posted On: 20 DEC 2020 11:28AM by PIB Delhi

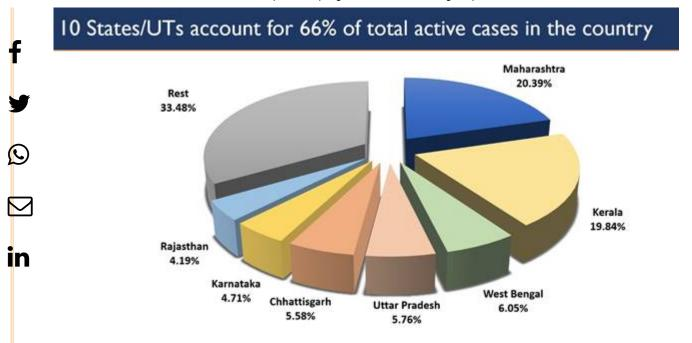
India's trajectory of active cases continues to follow a steadily dipping path. The total Active Caseload has dropped to **3.05 lakh (3,05,344)** today.

This has been made possible by the trend of recoveries exceeding new cases and low number of fatalities per day which have ensured a total net reduction of the Active Caseload.

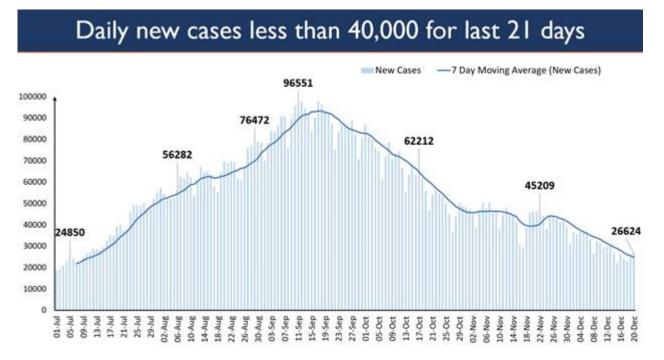
India's present active caseload consists of just **3.04%** of India's Total Positive Cases. The new recoveries of **29,690** in the last 24 hours have led to a net decline of **3,407** in the Total Active cases.



10 States/UTs account for 66% of the total active cases in the country.



The number of daily new cases in the last 24 hours is **26,624**. The daily new cases have been less than 40,000 since the last 21 days continuously.



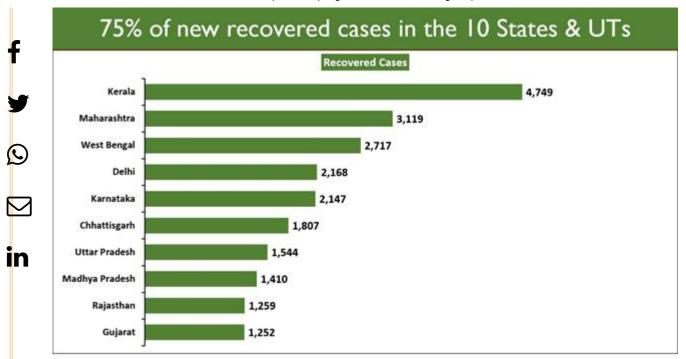
The total recovered cases are nearing 96 lakh (9,580,402).

The difference in the New Recoveries outnumbering New Cases has also improved the Recovery Rate to **95.51%** today.

74.68% of the new recovered cases are observed to be concentrated in 10 States/UTs.

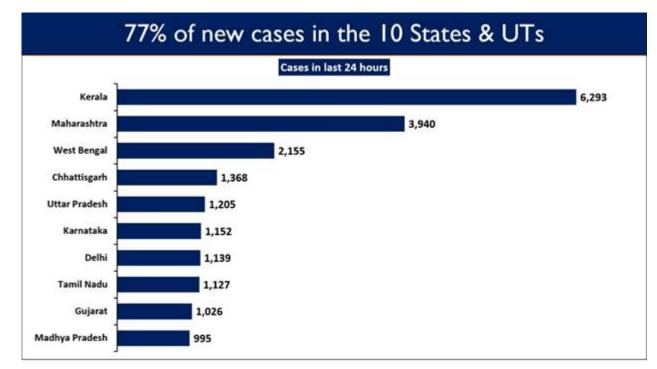
Kerala has reported the maximum number of single day recoveries with 4,749 newly recovered cases. 3,119 people recovered in Maharashtra followed by 2,717 in West Bengal.

https://www.pib.gov.in/PressReleasePage.aspx?PRID=1682122



76.62% of the new cases are concentrated in 10 States and UTs.

Kerala reported the highest daily new cases at 6,293. It is followed by Maharashtra with 3,940 new cases.

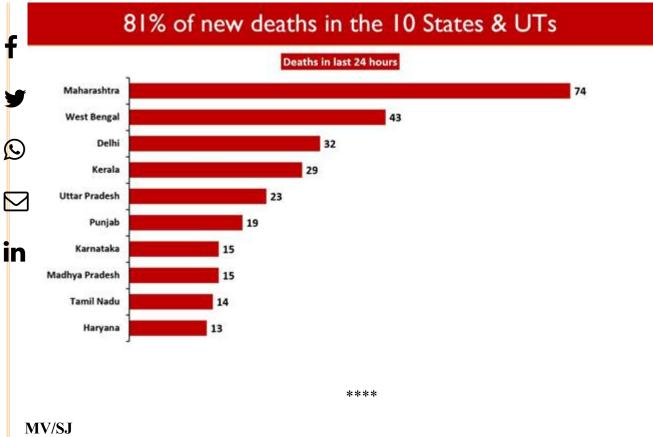


341 case fatalities have been reported in the past 24 hours.

Ten States/UTs account for 81.23% of new deaths.

Maharashtra saw the maximum casualties (74). West Bengal and Delhi follow with 43 and 32 daily deaths, respectively.

https://www.pib.gov.in/PressReleasePage.aspx?PRID=1682122



HFW/COVID States data/20th December2020/1

(Release ID: 1682122) Visitor Counter : 151

Read this release in: Urdu , Hindi , Marathi , Manipuri , Bengali , Punjabi , Gujarati , Odia , Tamil , Telugu , Kannada , Malayalam